

ASEAN UPDATES

5TH MEETING OF THE OECD-SOUTHEAST ASIA CORPORATE GOVERNANCE INITIATIVE

LE DUY BINH ECONOMICA 28 - 29 MARCH 2018 - YANGON, MYANMAR





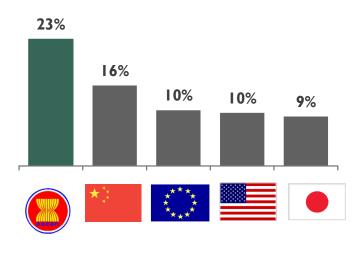
ASEAN KEY MACRO-ECONOMIC FACTS UPDATED

largest economy in the world, 3rd in Asia. A combined GDP of **US\$2.55 trillion** in 2016.

largest market in the world Total population of over 635 million.

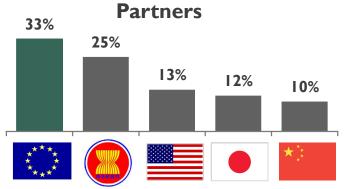
Economic growth rate in 2017 Higher than **4.6%** in 2016.

Major Trading Partners



Total ASEAN trade stood at **US\$** 2.2 trillion in 2016 with intra-**ASEAN trade** comprising the largest share.





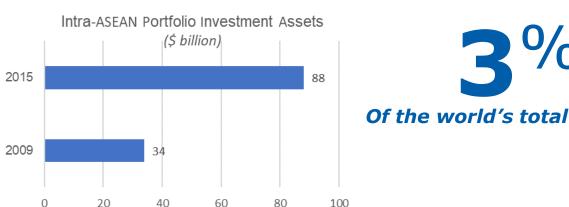
ASEAN - one of the largest sources of FDI flows in 2016. The region attracted **US\$ 98 billion** in Foreign Direct Investment in 2016, **79%** of which was in the services sector.

Source: ASEAN Secretariat (2018), ADB (2017)



THE CAPITAL MARKET – AN IMPORTANT GROWTH ENABLER





~3860 Listed Public Company in ASEAN

Development gaps in ASEAN

- ASEAN-3: about 65% of total market captialziation
- ASEAN-5: about 96% of total market capitalization, CLMV merely
 4%
- ASEAN-5: 8 % of LPC; only 19% from CLMV

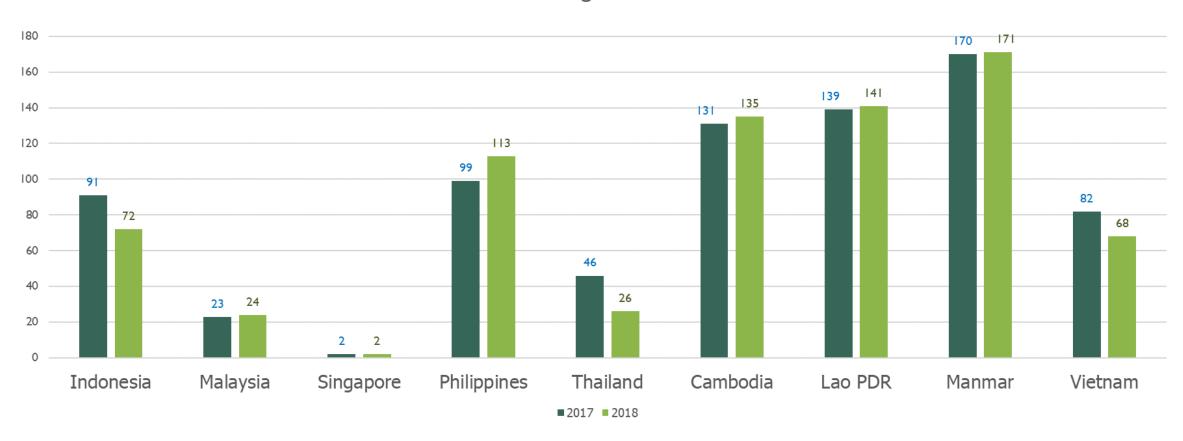
Highly Potential

- Size of pension fund and insurance assets: > US\$ 650
 billion
- Gross saving rates: ~ 30% of GDP



GAPS IN QUALITY OF BUSINESS ENVIRONMENT

Ease of Doing Business Rank

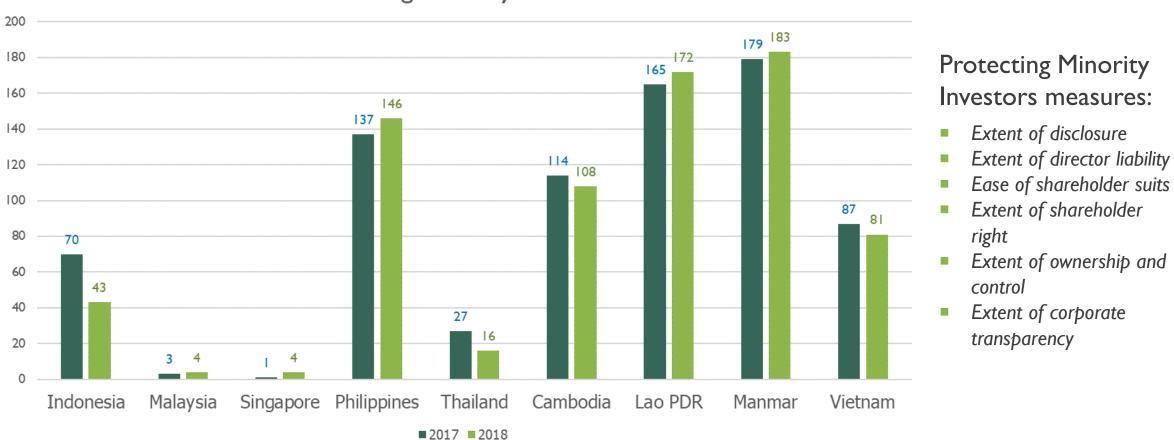


Source: WB Doing Business 2017, 2018



GAPS IN QUALITY OF CORPORATE GOVERNANCE

Protecting Minority Investors



Source: WB Doing Business 2017, 2018



GAPS IN THE PACE OF REFORMS

In DB 2018, efforts for regulatory reforms to improve corporate governance picked up in ASEAN - but not necessarily in CLMV countries

	DB 2015	DB 2016	DB 2017	DB 2018
Indonesia	×	×	×	
Malaysia	×	×	×	
Singapore	×	×	×	×
Philippines	×	×	×	*
Thailand	×	×	×	\checkmark
Cambodia	×	×	×	×
Lao PDR		×	×	×
Myanmar	×	×	×	×
VN	×	×	/	×

More and faster reforms needed to narrow the gaps

Source: WB Doing Business 2017, 2018